SUTER

> Web link

BORA multi drawer MS290



Model BORA BORA multi drawer MS290

Manufacturer ID MS290 Article no. 40.002.406.00 Appliance type Multi drawers Construction Euro Norm 60 cm VRG 5.56 Price CHF 1864.- O excl. VAT

Highlights

- Room to cook: storage space, load capacity and divisible organisation elements
- Intuitive operation Icon and audio supported touch unit
- Push2Open Easy opening by gently pressing on the drawer front
- Minimalist design: Flush-integrated surface, Handleless, All Black and consistant to BORA X BO
- Simple cleaning
- Individual control options operation via presets or manual temperature and time control possible
- BORA Connectivity expanded operating options and range of functions thanks to networking with BORA X BO
- Best materials: glass fronts and bases/refined metal components/quality/ durability

Product description

Type: Euro standard 60 cm GTIN no.: 4251731203208

Technical data

Supply voltage 230 V Frequency 50 Hz Maximum power consumption 810 W Minimum fuse protection 1 x 16 A Dimensions (width x depth x height) 559 x 537 x 290 mm Dimensions oven chamber (width x depth x height) 525 x 410 x 247 mm Oven chamber volume 50 I Maximum loading weight 25 kg Weight (incl. accessories/packaging) 24 kg Weight 20,7 kg Time stages 1 - 6 Temperature levels 1 - 6 Temperature lovels 1 - 6 Temperature control range 30 - 100 °C Power supply cable length 1,8 m Power supply cable type Typ 23, 16A / C13

Scope of delivery

BORA multi drawer MS290 BORA multi drawer level-grid MSER Power supply cable Communication cable 5 pairs of decore side frames (different widths) Installation accessories Sealing lip Operating and installation instructions

Product- and planning instructions

Other built-in appliances with a total weight of up to 105 kg can be placed directly on top of the multi-drawer. The construction base must be permanently installed and designed to withstand the appliances' weight. The back panel of the kitchen unit must not be fitted behind the appliance. Up to 2 shelf racks can be used in the multi-drawer.



BORA multi drawer MS290

Accessory



40.002.411.00 / CHF 130.-BORA glass front MSF290, 290mm, for multi drawer MS290

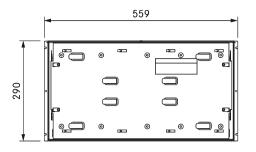
Compatible Articles

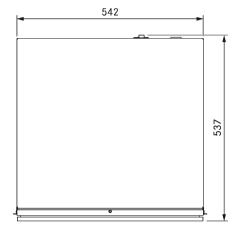


40.002.392.00 / CHF 6795.-BORA X BO steam oven > Web link

You can find the complete range of accessories here > Weblink

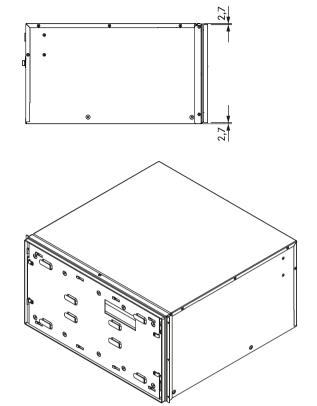
BORA multi drawer 290mm





Technical data

Supply voltage	220 - 240 V
Frequency	50 / 60 Hz
Maximum power consumption	810 W
Minimum fuse protection	1 x 16 A
Dimensions (width x height x depth)	559 x 290 x 537 mm
Dimensions oven chamber (width x height x depth)	525 x 247 x 410 mm
Oven chamber volume	50
Maximum loading weight	25 kg
Weight (incl. accessories/packaging)	24 kg
Weight	20,7 kg
Time stages	1 - 6
Temperature levels	1 – 6
Temperature control range	30 - 100 °C
Power supply cable length	1,8 m
Power supply cable type	C13 / E+F



Product description

- Best performance • Best materials: glass fronts and bases/refined metal components/quality/ durability
- Touchdisplay/Soundfeedback/Icons
- Minimalist design: Flush-integrated surface, Handleless, All Black and consistant to BORA X BO
- Push 2 Open
- · Simple cleaning
- Room to cook: storage space/load capacity/divisible organisation elements
- Individual control options operation via presets or manual temperature and time control possible
- · BORA Connectivity expanded operating options and range of functions thanks to networking with BORA X BO • Dishwasher-safe shelf rack

Scope of delivery

- Multi drawer 290mm MS290
- Level-grid
- Power supply cable with type E + F plugs
- Communication cable
- 5 pairs of decore side frames (different widths)
- Installation accessories
- Sealing lip · operating and installation instructions

Accessories

- Multi drawer level-grid MSER
 Multi drawer glass front 290mm MSF290
 Multi drawer power supply cable type G MSNLG (UK, IE)
 Multi drawer power supply cable type J MSNLJ (CH)
- Product- and planning instructions
- Other built-in appliances with a total weight of up to 105 kg can be placed directly on top of the multi-drawer.
- The construction base must be permanently installed and designed to withstand the appliances' weight.
- The back panel of the kitchen unit must not be fitted behind the appliance
- Up to 2 shelf racks can be used in the multi-drawer.